Stark County's Influenza Weekly Report

Week 43 (10/22/17-10/28/17)

During Week 43:

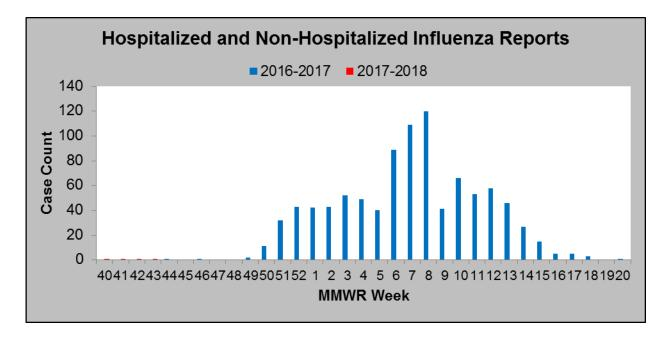
- During week 43 Stark County had zero influenza-associated hospitalizations.
- The national cumulative rate for laboratory-confirmed influenza-associated hospitalizations per 100,000 is not available yet this season.
- During week 43, 109 influenza A specimens were collected nationally from public health laboratories, 14 subtyped as the 2009 H1N1 virus and 88 subtyped as the H3 virus.
- There were no influenza-associated pediatric deaths reported during week 43.

Viruses Circulating vs. Viruses in this Year's Vaccine:

- Nationally, 127 of the influenza A (H3N2) viruses collected prior to October 28, 2017 were antigenically characterized. Of those characterized 97% were components in this year's influenza vaccine.
- There were 56 influenza A (H1N1) viruses collected and 100% matched the influenza A (H1N1) component in this year's vaccine.
- There were 91 specimens characterized nationally as Influenza B. Of these, 59 subtyped from the Yamagata Lineage and 32 subtyped from the Victorian Lineage. Of these specimens 88% matched the Influenza B component of the 2017-2018 vaccine.

Graph 1: Influenza Cases Reported to the Local Health Department.

• There were zero cases of hospitalized or non-hospitalized influenza to report for Week 43 in Stark County.

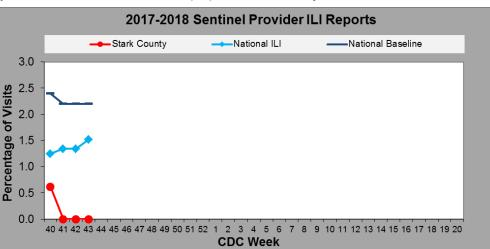


* All data presented in this weekly report are preliminary and may change as additional information is received.

* Multiyear averages included in this weekly report do not include the 2009/2010 H1N1 season.

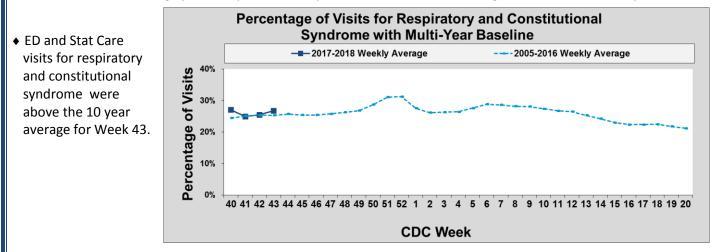
Graph 2: Sentinel Provider Reported Influenza Like Illness (ILI) in Stark County.

 During week 43 the Stark County Sentinel Providers reported zero visits for ILI. Nationally 1.5% of visits are for ILI. The national baseline is 2.2% of visits.



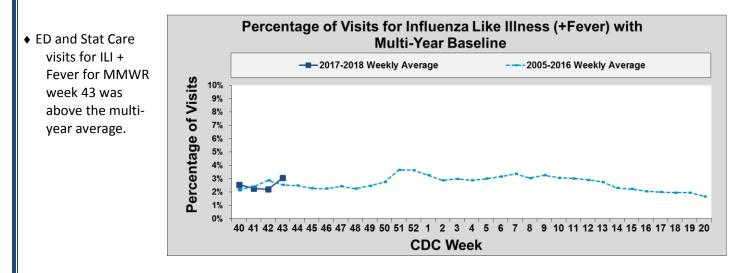
<u>Graph 3:</u> Emergency Department Visits for Respiratory and Constitutional Syndromes.

(Source: Health Monitoring Systems, EpiCenter, Hospital and Stat Care Patient Registration Surveillance System)



<u>Graph 4:</u> Emergency Department (ED) Visits for Influenza Like Illness (+Fever).

(Source: Health Monitoring Systems, EpiCenter, Hospital and Stat Care Patient Registration Surveillance System)

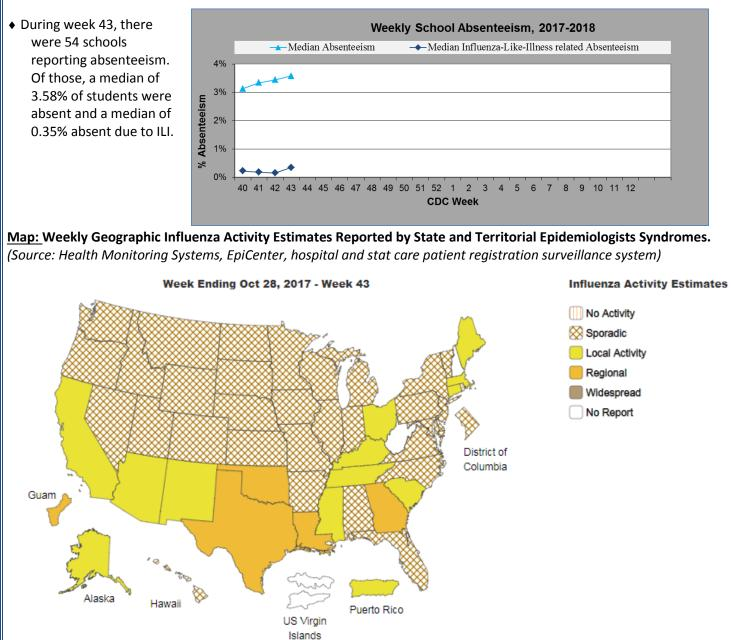


* All data presented in this weekly report are preliminary and may change as additional information is received.

* Multiyear averages included in this weekly report do not include the 2009/2010 H1N1 season.

Graph 5: Stark County School Absenteeism.

(Source: Voluntary reporting by multiple school districts throughout the county)



• During week 43, Ohio reported local influenza activity. 5 states or territories had regional activity reported.

* All data presented in this weekly report are preliminary and may change as additional information is received. * Multiyear averages included in this weekly report do not include the 2009/2010 H1N1 season.



Alliance City Health Department cityofalliance.com/health







Stark County Health Department starkhealth.org

* All data presented in this weekly report are preliminary and may change as additional information is received. * Multiyear averages included in this weekly report do not include the 2009/2010 H1N1 season.